





INSPIRED BY LANCASTER COUNTY GOODNESS

In Lancaster County, we've been known to move at a slower pace with a focus on faith, family, and the value of a hard day's work. We see these same beliefs across the nation and they're likely how your own family lives. Understanding this connection is what leads us to craft furniture that you can rely on.

Our team of skilled craftsmen hand make each piece of furniture with as much care and intention as if they were making it for their own families. You can feel it in the slight curve to our dining chairs that allow you to rest a bit deeper, in the thoughtful features of our cabinets that make life just a little easier, and in the ruggedness of our tables designed to support whatever the day brings. With multiple finish options, hardware selections, and storage solutions, you can customize any piece of furniture to fit your home and lifestyle.

Every piece of furniture is mindfully made here in Lancaster County. We use locally sourced North American hardwoods that are sustainably grown. Our suppliers ensure these resources are never over-harvested and that the land is always respected.

To us, taking home a piece of our furniture is more than a purchase, it's a special tie that brings our families together.

And that means you are more than a customer – you are a part of our community.



Collections

Dining4
Fable Options26
Chairs, Benches & Stools28
slands & Pub Tables30
iving Room34
Bedroom38
Cupboards, Cabinets,
Pie Safes, Bookcases & Desks45
nside Our Woodshop46
Finishing Options47

Space to slow down

SIMPLICITY MEETS COMFORT.

Life has a way of pulling us in hurried directions. But if we listen closely, we often find that true joy is found in living slowly. These moments of simplicity allow us to stay present and make space for what matters to us most. Our Seymour Chairs were crafted for comfort. A place where you can catch your breath, and if even just for a few moments, enjoy a gentler pace to life.



Seymour Chair CT500 19.5" W x 16.5" D x 38" H



Extension Table CT20 42" W x 42" L x 30" H









Simple Supper

ALWAYS ROOM FOR ONE MORE.

There's a special sweetness in a meal made from a fresh harvest. Simple ingredients blended with abundant love create an invitation to gather closer, linger longer, and laugh more. Flexible seating and in-table extension storage makes it easy to always save room for one more at the table.





Extension Table CT93

42" W x 60" L x 30" H

Includes two 12" wide leaves that store easily inside the table. These extension tables are hand finished and rubbed. All tables can be customized. Expandable up to 15 feet long. Available in maple or oak tops with your choice of paint/stains.







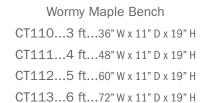


State Chair w/Arms CT414A 19.5" W x 16.5" D x 38" H



State Chair CT414 19.5" W x 16.5" D x 38" H




















Warm & Welcoming

SPACE THAT CALLS YOU TO LINGER LONGER.

Homemade and handcrafted are a part of our heritage. Whether you're just getting started or you're carrying out a family tradition, we find that made by hand is always worth the wait. We're proud to introduce this classic style in a reinvented way with 15 distinct finishes that allow you to bring your own touch to a timeless tradition.





3-Door Classic Hutch CT136 57" W x 18.5" D x 82.5" H

















Originally made at the request of a long-time customer, the Rough Sawn Farm Table has become a standard, popular product that fits well into both country and contemporary rooms.



Rough Sawn Farm Table CT207 42" W x 72" D x 31" H

Shown in black with Michael's Cherry top. 8/4 thick rough sawn top and bread board ends. Also available with company boards.



Country Ladder Back Country Ladder Back Side CT425 18" W x 17" D x 40" H



w/Arms CT425A 18" W x 17" D x 40" H



5 ft Shaker Bench CT138 60" W x 12" D x 18" H













Familiar & Timeless

NEW TAKES ON TREASURED TRADITIONS

Time has a way of perfecting traditions as they're carried from one generation to the next. We each become a keeper of this history preserving the most important parts while infusing meaning from our own influence. Our Shaker Leg Table is a testament to own heritage — a design we crafted over 20 years ago now adapted with modern finishes and refined details.



Solid Top Farm Tables - Wormy Maple CT44 36" W x 60" L x 30" H 5' Farm Table.



Raleigh Chair CT450 19" W x 17" D x 40" H











Designed for Durability.

AT THE HEART OF YOUR HOME.

The kitchen table often takes on many forms. It shifts from art studio to workstation and command center — all while providing space to nourish our families. That's why we craft each of our tables with care and intention, making them sturdy enough to withstand each changing season of life.







Rough Sawn Tables - Wormy Maple CT207 42" W x 72" L x 31" H 8/4 top - breadboard ends



Silverton Chair CT475 19" W x 17" D x 40" H















Backyard Garden to Table

SIMPLE PLEASURES WORTH SHARING.

Finding opportunities to care for our families keeps us tethered to what matters most in life as the world around us continues to shift. You may find yourself honing your gardening skills, or simply tending to a single potted plant. Either way, there is great beauty in providing nourishment for the ones we love. Tucked into a corner or fully extended, we hope this pedestal table brings a certain ease to gathering with friends and family.







Raleigh Side CT450 19 W x 17" D x 40" H



The equalizer track on this extension table makes it easy for one person to add leaves.







48" Round Shaker Pedestal Extension Table CT109E 48" W x 48" D x 30" H Includes 2 leaves.



Room to Gather

WHERE CHERISHED MEMORIES ARE MADE

There's a certain feeling of home. It's an easy sense of comfort that beckons us back time and again. As a family there is nothing sweeter than these moments spent together. With built-in company boards and flexible seating, our Trestle Table provides the perfect landing place to encourage togetherness.











Galveston Chair CT550 19"W x 17" D x 40" H



Extension Tables - Wormy Maple CT207
42" W x 72" L x 30" H

Trestle Base Extension table w/company
board extensions















Versatile in function and style, the trestle table provides architectural appeal to any room.



Country Ladder Back Side CT425 18" W x 17" D x 40" H

Table CT300 42" W x 72" D x 30" H

8/4 top with clear maple wood stained in special walnut on a black trestle base. Available with 2 leaves.



Farm Buffet CT147 19" W x 62.5" D x 36" H Black w/ special walnut top.

Customize Your Table from Top to Bottom

LEGS & BASES



5' Solid Top Farm Table CT44 36" W x 60" L x 30" H



Crescent base





42" Pedestal Table CT108 42" W x 42" D x 30" H Shown in antique white w/ kona top.





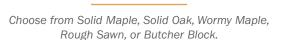
48" Round Shaker Extension Pedestal Table CT109E 48" W x 48" D x 30" H

Includes 2 leaves.



CURVED SKIRTING OPTION

Curved skirting adds decorative flair and more room for arm chairs.



TOPS





Company Boards Extra space at the table without pulling it apart. Easy for one person to manage.









Extension Tables Includes two 12" wide leaves that store easily inside the table. Expandable up to 15 feet long.



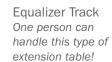




1 leaf 42" x 72"



42" x 84"















A Seat at the Table

CHAIRS, BENCHES & STOOLS



Windsor Side CT411 18.5" W x 18.5" D x 41.5" H



Windsor CT411A 18.5" W x 18.5" D x 41.5" H



Backless Barstool CT67 15" W x 15" D x 24" H Swivel available.



Saddle Stool CT133 21.5" W x 13" D x 24" H



Country Saddle Stool CT143 18" W x 11" D x 24" H











Raleigh Side

CT450

19 W x 17" D x 40" H



Raleigh Arm

CT450A

23.5 W x 17" D x 40" H







CT475 19.5 W x 16.5" D x 38" H



Silverton Side









CT525 19 W x 17" D x 40" H

Small Spaces

PERFECT PLACES TO PLAN AND PREPARE.

There is unmistakable comfort in finding that perfect nook within your home. With beautifully designed details and thoughtful storage solutions, our kitchen islands and cabinets will help you build meaningful spaces to gather, unwind, and to inspire your creativity.





Mini Kitchen Island CT146 38.5" W x 27" D x 36" H Shown in Oyster w/dark night top.







Country Saddle Stool CT133 18" W x 11" D x 24" H

Kitchen Island CT63 44.5" W x 27" D x 36" H Shown in slate stain w/kona top.







Large Kitchen Island CT116 62.5" W x 27" D x 36" H



Kitchen Island CT63 44.5" W x 27" D x 36" H

42" Round Pub Table CT127P 42" W x 42" D x 36" H

Country Ladderback Pub Chair CT425P 18" W x 17" D x 40" H

NEED MORE SPACE ON TOP?

Ask us about adding a few extra inches to your table or island top.

Family Time

RESTFUL MOMENTS TO SLOW DOWN

There's a special rhythm in the routine of the evening that encourages us to slow down and focus on family. We find that mixing the natural finish of our wooden furniture with the soft comforts of a justright sofa or cozy armchair brings harmony and function to your family's favorite space. We think you'll find the balance is the perfect setting for weekends in, family game nights, and long snuggles.









Windsor CT411A 18.5" W x 18.5" D x 41.5" H Shown in black w/ Michael's Cherry seat.



Large Plasma TV Stand CT100 60" W x 18" D x 32" H



Coffee Table CT61 45" W x 20" D x 18" H



End Table CT62 20" W x 20" D x 24" H





Plasma TV Stand CT87 42.5" W x 18.5" D x 33" H Shown in special walnut finish.

NEED MORE SPACE ON TOP?

Ask us about adding a few extra inches to your table or island top.



Country Coffee Table CT103 45" W x 20" D x 20" H



Country End Table CT104 20" W x 20" D x 24" H



Coffee Table CT61 45" W x 20" D x 18" H Shown in pewter w/ kona top.



End Table CT62
20" W x 20" D x 24" H
Shown in pewter w/ kona top.



Shaker Coffee Table CT140 55" W x 25" D x 18" H Shown in black w/ special walnut top.



Shaker End Table CT142 23" W x 23" D x 22" H



Sofa Table CT135 40" W x 14" D x 33" H Shown in antique white w/ kona top.



Toy Chest CT85 34" W x 17" D x 19" H



Hunt Table CT12 40.5" W x 15" D x 36" H



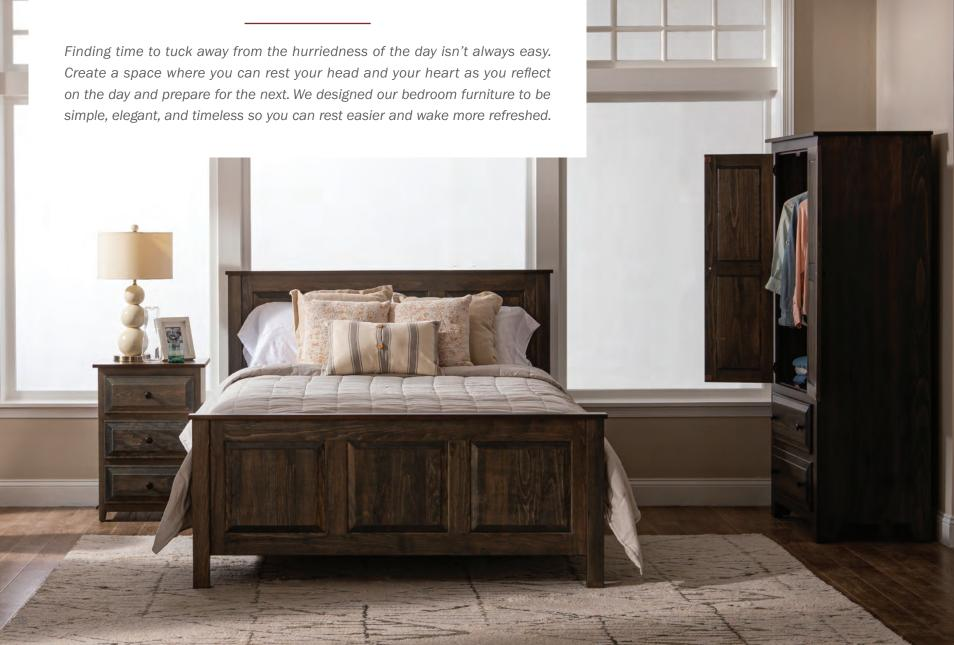
Large Plasma TV Stand CT144
72" W x 18" D x 32" H
Shown in antique white w/ kona top.



Bachelor's Cabinet CT70 23" W x 13" D x 72" H Shown in antique white.

Bedroom

REST DEEPLY. SLEEP PEACEFULLY. DREAM SWEETLY



Oxford Bedroom

W/ RAISED PANELS







3 Drawer Night Stand 530-0X 21.25" W x 16" D x 30" H



5 Drawer Chest of Drawers 520-OX 30.5" W x 20" D x 53" H



6 Drawer Dresser 511-OX 51" W x 20" D x 34" H Mirror 515-OX 34" W x 2" D x 41.5" H



Armoire 540-0X 33.5" W x 21" D x 72" H

Oxford Bedroom





3 Drawer Night Stand 530-0X 21.25" W x 16" D x 30" H



5 Drawer Chest of Drawers 520-OX 30.5" W x 20" D x 53" H



7 Drawer Dresser 510-OX 61" W x 20" D x 37" H Shown in smoke stain w/kona top.



6 Drawer Dresser 511-OX 51" W x 20" D x 34" H Mirror 515-OX 34" W x 2" D x 41.5" H

Monterey Bedroom





3 Drawer Night Stand 530-M 21.25" W x 16" D x 30" H



5 Drawer Chest of Drawers 520-M 30.5" W x 20" D x 53" H



6 Drawer Dresser 511-M 51" W x 20" D x 34" H Mirror 515M 34" W x 2" D x 41.5" H

Cupboards, Cabinets, Bookcases & Desks

A PLACE FOR EVERYTHING AND EVERYTHING IN ITS PLACE

As our families grow so do our collections. Both necessities and novelties are easy to overwhelm but finding function for each object can bring harmony to the home. From pantries to pie safes, bookcases, and desks, you'll find a solution that meets both the demand and style of your home.



Student Desk CT132A (base only) 45" W x 19.5" D x 31" H



Student Desk CT132 45" W x 19.5" D x 66" H





Armoire CT540-OX 33.5" W x 21" D x 72" H Shown in honey leaf.



Pantry CT55
39" W x 13" D x 72" H
Shown in special walnut stain.



XL Pantry CT55A 39 W x 18" D x 72" H Shown in granite finish.



Bachelor's Cabinet CT70 23" W x 13" D x 72" H Shown in antique white.



Jelly Cabinet CT06 21" W x 13" D x 44" H Available in raised panel or tin.



.



2' Bookcase with Drawer CTO4 22.5" W x 10" D x 53" H



Pie Safe with Drawer CT05

34" W x 17" D x 51" H

Available in raised panel or tin.

Shown in pebblestone finish.

Trash Bin CT60 20" W x 13" D x 35" H



Trash Bin w/drawer CT60A 20" W x 13" D x 35" H



27" W x 7" D x 33" H



Small Jelly Cabinet with Drawer CT47 22.5" W x 13" D x 33" H



Bookshelf w/Doors CT54 39" W x 13" D x 72" H



6' Bookcase CT56 39" W x 13" D x 72" H



3-Door Classic Hutch CT136 57" W x 18.5" D x 82.5" H Shown in black & Michael's cherry.





Classic Hutch CT107 42.5" W x 18.5" D x 79" H



34.5" W x 13" D x 55" H Available in raised panel or tin.



Server CT09 42.5" W x 18.5" D x 36" H



Dutch Buffet CT69 38.5" W x 13" D x 36" H



Two Door Cabinet CT42 32" W x 13" D x 33" H



Small Pie Safe CT48 35" W x 13" D x 44" H Available in raised panel or tin.

A PEEK INSIDE OUR WOODSHOP

Old world craftsmanship is alive and well at our shop in Lancaster County, Pennsylvania.











CUSTOM DESIGN & FINISH OPTIONS

Function and design are thoughtfully blended into every piece of furniture our makers bring to life. With multiple finishes, hardware selections, and storage options, you can customize any piece of furniture to fit your home and lifestyle. Our master finishing process includes careful wood preparation before hand-applying the finest quality stain or paint. Every piece is then sealed to perfection to provide unmatched durability and protect against the spills and scratches of everyday life.




Smoke





Pewter

Antique Slate



Granite



